


## Raynor StyleView™



## **Architecturally Stunning**

An inspiration in both form and function, Raynor StyleView offers architectural flexibility, maximum visibility and extreme durability in maintenance-free aluminum door. The Custom Profile, Wide Profile and Narrow Profile models feature a series of extraordinary designs, architectural glass options and stunning finishes to chose from to showcase a home's unique flair or elegance.

From modern styles to classic facades, Raynor StyleView is the choice for achieving a contemporary look or accentuating the design of an older residence.



### **Raynor StyleView**™

#### **Color Options**

**Anodized Finish Options** 



#### ArmorBrite™ Color System

Choose from over 188 Raynor ArmorBrite™ colors.



#### **Elegant Finish Woodtones™ Options**



Raynor StyleView™ Custom Carriage House - Elegant Finish Woodtones™ Teak





#### **Custom Carriage House**

Raynor StyleView™ Custom Profile Carriage House doors feature architectural grandeur without the maintenance concerns of a typical wood door. The Swing-Up, Swing-Out, Accordion and Bi-Fold designs can be modified to meet the aesthetics of your home by selecting from the variety of finish options, numerous glass and batten options. And, for added style, choose between true and simulated divided lites in various pane configurations.

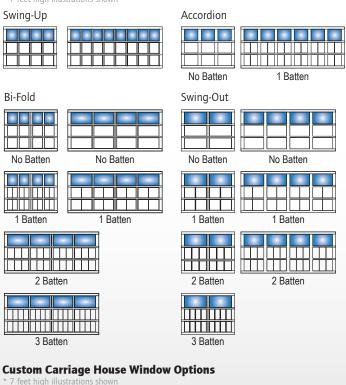
#### **Custom Carriage House Panel Options**

\* 7 feet high illustrations shown

1 Pane

2 Over 2 Pane

4 Pane



2 Pane

2 Over 2 Pane

Prairie (Simulated Only)

3 Pane

3 Over 3 Pane

4 Over 4 Pane

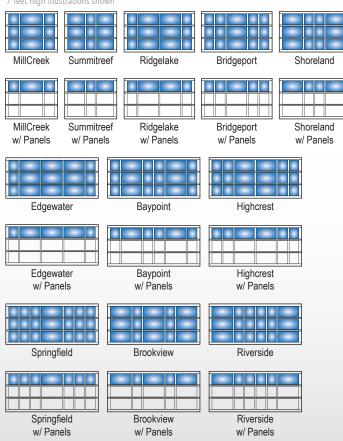


#### **Custom Mixed Panel**

A perfect alternative to standard steel doors, Raynor StyleView™ Custom Profile Mixed Panel designs offer a distinctive look for your home. By utilizing various panel spacing options, the Mixed Panel model will differentiate your garage door from others in your neighborhood. With a variety of finish and glass options to choose from, Raynor StyleView Custom Mixed Panel doors complement the individuality of your residence.

#### **Custom Mixed Panel Options**

7 feet high illustrations shown





#### **Wide Profile**

If you are looking for a heavy-duty door that will enhance your home's panache or timeless architecture, the Wide Profile model is the answer. Designed for both strength and durability, the 2" thick Wide Profile door features rail and stile construction with a standard joint seal. This model also offers a variety of colors and finishes and optional white or black EnduraCote™ hardware. For added design flexibility, the Wide Profile model is also available with window thicknesses ranging from 1/8" to 1/2", in various glass types including: frosted, laminate, reflective, satin, tinted, tempered and insulated.

#### **Wide Profile Panel Options**

7 feet high illustrations shown

#### Single Car



Single car, 4'0" to 9'2", 2 panel design



Single car, 9'3" to 12'2", 3 panel design

#### Double Car



Double car 12'3" to 20'4", 4&5 panel designs



#### **Narrow Profile**

Accented with a streamlined design, the Narrow Profile model is 1-3/4" thick door with a ship-lap section joint and standard joint seal. This model is a maintenance-free solution for your garage door needs with dozens of colors and finishes to choose from. Narrow Profile doors feature architectural variation with multiple glass options for contemporary and traditional styles alike. The offering includes thicknesses ranging from 1/8" tempered to 1/2" insulated in various glass types, including frosted, laminate, reflective and tinted.

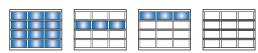
#### **Narrow Profile Panel Options**

7 feet high illustrations shown

#### Single Car

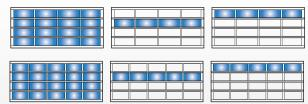


Single car, 4'0" to 9'2", 2 panel design



Single car, 9'3" to 12'2", 3 panel design

#### Double Car



Double car 12'3" to 16'4", 4&5 panel designs



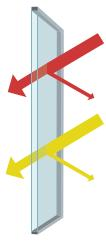
#### **Glass Options**

#### **Low-E Glass Also Available**

Low-E glass is the solution for long-term exposure to high temperatures by allowing full visibility, while providing a barrier from the sun. Low-E glass is only available for Raynor StyleView doors with insulated glass.

Glazing options range in a variety of colors and thickness including: 1/8", 3/16", 1/4" and 1/2" insulated.

See below for glass options.




#### **Hardware Options**

#### EnduraCote™ Options

For a clean, finished look and maximum protection against rust, Raynor StyleView™ doors are available with a powder coated hardware system. The EnduraCote™ Hardware System features extended-life torsion springs and powder coated hardware. Nylon rollers with steel ball bearings also help to provide superior noise reduction.



# Track Options Galvanized (Standard) White Black





#### **Limited Warranty\***

Raynor warrants Raynor StyleView door sections against defects in material and workmanship, for the original purchaser, for "As Long As You Own Your Home."

#### **Window Components**

Window components are warranted against defects in material and workmanship for three (3) years from the date of delivery to the original purchaser.

#### **ArmorBrite**<sup>™</sup>

Raynor warrants Raynor StyleView sections painted with ArmorBrite powder coat finishes against cracking or peeling for five (5) years from the date of delivery to the original purchaser.

#### **Elegant Finish Woodtones**™

For a period of 5 years from the date of delivery to the original purchaser, Raynor warrants the appearance of aluminum sections made with Elegant Finish Woodtones per the specifications set forth per AAMA 2604.

#### **Galvanized Hardware & Springs**

Raynor warrants all galvanized hardware for six (6) years and spring components for three (3) years against defects in material and workmanship from the date of delivery to the original purchaser.

#### **EnduraCote**™

Raynor warrants all EnduraCote hardware and springs against defects in material and workmanship for "As Long As You Own Your Home".

#### Raynor Prodigy™ III

#### **Offering Space-Saving Operation**

Space saving and heavy lifting, the Raynor Prodigy III is the ultimate garage access solution. This opener comes fully equipped with must-have features including built in WiFi for smartphone control, MyQ® Remote LED light, integrated battery backup, and the automatic garage door lock.



#### Raynor Sentinel™ 360

#### **See What Matters**

Sentinel 360 is built with an integrated HD camera which lets you see who is coming and going in your garage through a live feed via the myQ app. Not only can you monitor your garage via the camera, but the integrated LED



Corner to Corner lighting system provides a 360° ring of LED light to uniformly brighten every corner of the garage.

#### **Professional Installation and Service**

#### Depend on your Raynor Dealer

When you select Raynor, you're not just getting a superior garage door - you're also getting professional garage door installation and service expertise.



Every Raynor garage door is installed by a trained Raynor professional, and that means added benefits for you. First, you won't have to deal with it yourself. Second, because it's done right the first time, your door will deliver performance and reliability from the day it's installed. Your technician will check your door for everything from safety to performance and appearance. Trust your Raynor garage door to someone who knows it better than anyone else, your professional Raynor Dealer.



P.O. Box 448, 1101 East River Rd. Dixon, IL 61021-0448 1-800-4-RAYNOR (472-9667)

Exclusively Distributed by:		

<sup>\*</sup>Full limited warranty details are available at www.raynor.com/products